

#### Disclaimer



#### © 2019 PHOENIX Pharma SE / PHOENIX Pharmahandel GmbH & Co KG

This document has been prepared by PHOENIX Pharma SE / PHOENIX Pharmahandel GmbH & Co KG (the "Company" and, together with its subsidiaries and affiliates, "PHOENIX") solely in connection with the release of the results of the first quarter 2019/20 and is being presented solely for informational purposes. No representation or warranty, express or implied, is or will be made in relation to, and no responsibility is or will be accepted by the Company or any of its respective affiliates, advisors or representatives (together, the "Parties") as to the accuracy or completeness of the information contained in this document, and nothing in this document shall be deemed to constitute such a representation or warranty. None of the Parties or their respective agents, directors, partners and employees accept any liability whatsoever (in negligence or otherwise) for any loss or damage howsoever arising from any use of this document or its contents or otherwise arising in connection therewith and no reliance should be placed on the information or statements made herein.

This document does not constitute or form part of and should not be construed as a recommendation, offer or invitation for the purchase or subscription of any securities of the Company or any subsidiary, and neither this document nor anything contained herein shall form the basis of, or be relied upon in connection with, any contract or commitment whatsoever.

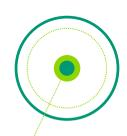
The information contained in this presentation has not been subject to any independent audit or review. A portion of the information contained in this document, including all market data and trend information, is based on estimates or expectations of the Company, and there can be no assurance that these estimates or expectations are or will prove to be accurate. In addition, past performance of PHOENIX is not indicative of future performance. The future performance of PHOENIX will depend on numerous factors which are subject to uncertainty.

Certain statements contained in this presentation that are not statements of historical fact, including, without limitation, any statements preceded by, followed by or including the words "targets", "believes", "expects", "aims", "intends", "may", "anticipates", "would", "could" or similar expressions or the negative thereof, constitute forward-looking statements, notwithstanding that such statements are not specifically identified. In addition, certain statements may be contained in press releases, and in oral and written statements made by or with the approval of the Company that are not statements of historical fact and constitute forward-looking statements. Examples of forward-looking statements include, but are not limited to: (i) statements about future financial and operating results; (ii) statements of strategic objectives, business prospects, future financial condition, budgets, projected levels of production, projected costs and projected levels of revenues and profits of the Company or its management; (iii) statements of future economic performance; and (iv) statements of assumptions underlying such statements.

Forward-looking statements are not guarantees of future performance and involve certain risks, uncertainties and assumptions which are difficult to predict and outside of the control of the management of the Company. Therefore, actual outcomes and results may differ materially from what is expressed or forecasted in such forward-looking statements. You should not place undue reliance on these forward-looking statements. All subsequent written and oral forward-looking statements attributable to the Company or any person acting on its behalf are expressly qualified in their entirety by the cautionary statements referenced above. Forward-looking statements speak only as of the date on which such statements are made. The Company expressly disclaims any obligation or undertaking to disseminate any updates or revisions to any forward-looking statement to reflect events or circumstances after the date on which such statement is made, or to reflect the occurrence of unanticipated events.

## Agenda





1st quarter 2019/20 - Highlights



1st quarter 2019/20 - Group financials



**Questions & answers** 

#### The first quarter at a glance



- Total operating performance and revenue increased again
- Significant increase in profit for the period compared to the prior-year period
- Further reduction in Net Debt compared to the first quarter 2018/19
- Forecast for 2019/20 confirmed



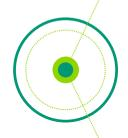


#### Agenda





1st quarter 2019/20 - Highlights



1st quarter 2019/20 - Group financials



**Questions & answers** 

# Group financials 1st quarter 2019/20



- PHOENIX Pharma SE (PP SE)
- PHOENIX Pharmahandel GmbH & Co KG (PPH KG)



# PP SE | Strong increase of revenue and profit



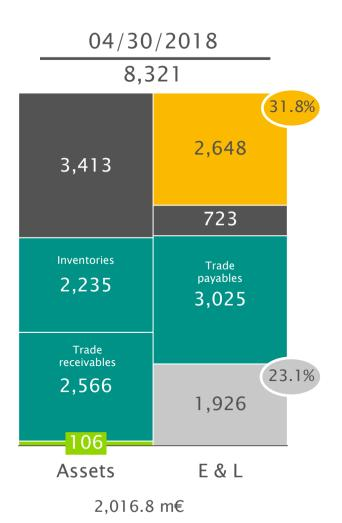
Business performance	2018/19 First quarter	2019/20 First quarter (incl. IFRS 16)	2019/20 First quarter (excl. IFRS 16)	Delta 2019/20 (excl. IFRS 16) to 2018/19
Total operating performance	7,989.2	8,319.4	8,320.7	331.4
Revenue	6,194.3	6,558.1	6,559.4	365.1
Total income	653.9	708.0	709.0	55.1
Personnel expenses	-343.7	-368.4	-368.4	-24.7
Other op. expenses	-217.7	-198.4	-232.2	-14.5
EBITDA	92.9	141.1	108.4	15.4
Adjusted EBITDA*	99.6	143.9	111.1	11.5
EBIT	59.1	77.8	73.3	14.2
Financial result	-11.4	-16.9	-10.7	0.7
Profit before tax	47.7	61.0	62.7	14.9
Profit after tax	32.7	44.5	45.7	13.0

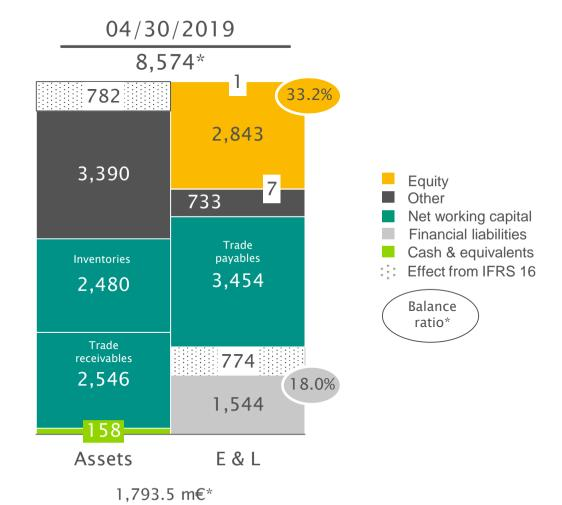
<sup>\*</sup> adjusted by non-recurring items, interest from customers and expenses related to ABS/factoring

#### PP SE | Solid development of the balance sheet



(in m€)





\* excl. effect from IFRS 16

Net debt:

# Group financials 1st quarter 2019/20



- PHOENIX Pharma SE (PP SE)
- PHOENIX Pharmahandel GmbH & Co KG (PPH KG)



# PPH KG | Strong increase of revenue and profit



Business performance	2018/19 First quarter	2019/20 First quarter (incl. IFRS 16)	2019/20 First quarter (excl. IFRS 16)	Delta 2019/20 (excl. IFRS 16) to 2018/19
Total operating performance	7,989.2	8,319.4	8,320.8	331.5
Revenue	6,194.3	6,558.2	6,559.5	365.2
Total income	653.9	708.1	709.1	55.2
Personnel expenses	-343.6	-368.4	-368.4	-24.7
Other op. expenses	-220.8	-198.2	-235.9	-15.1
EBITDA	89.9	141.5	104.8	14.9
Adjusted EBITDA*	96.5	144.2	107.5	11.0
EBIT	56.4	74.8	70.1	13.7
Financial result	-10.3	-15.7	-9.0	1.2
Profit before tax	46.1	59.1	61.1	14.9
Profit after tax	31.3	42.8	44.2	12.9

<sup>\*</sup> adjusted by non-recurring items, interest from customers and expenses related to ABS/factoring

# PPH KG | Substantial improvement of financial result

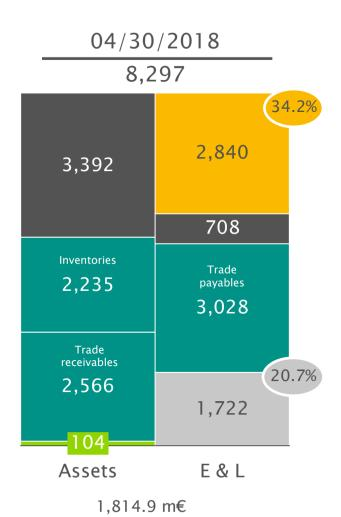


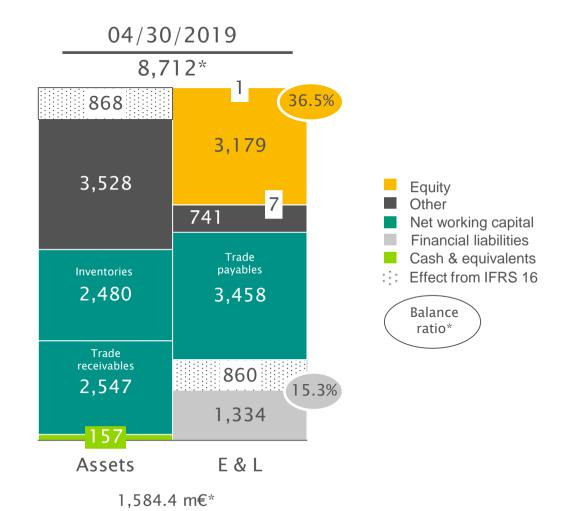
Financial result	2018/19 First quarter	2019/20 First quarter (incl. IFRS 16)	2019/20 First quarter (excl. IFRS 16)	Delta 2019/20 (excl. IFRS 16) to 2018/19
Interest income	2.7	4.6	4.6	1.9
Interest expenses	-11.6	-18.7	-12.0	-0.4
Interest result	-8.9	-14.1	-7.4	1.5
Other net financial result	-1.3	-1.6	-1.6	-0.3
Financial result	-10.3	-15.7	-9.0	1.2

#### PPH KG | Solid development of the balance sheet



(in m€)



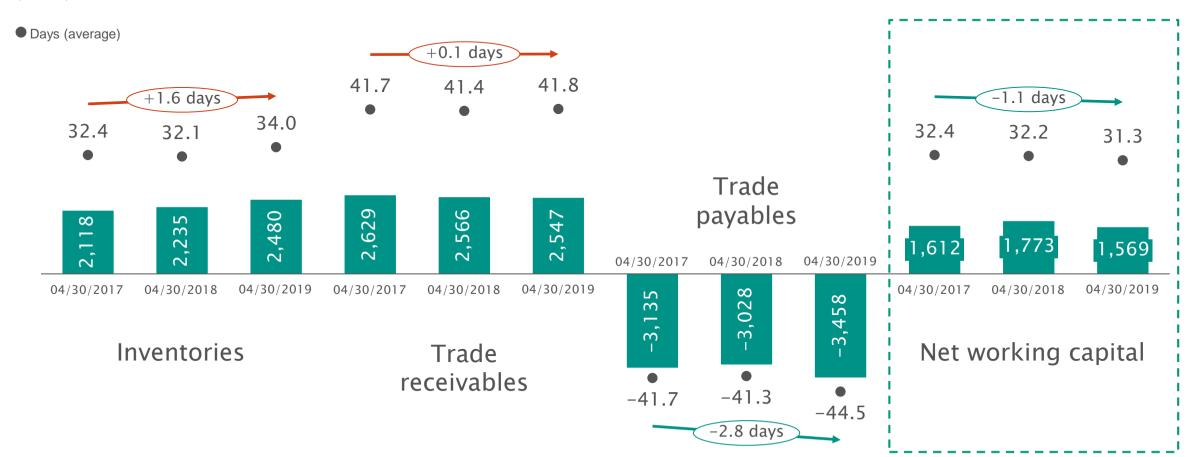


\* excl. effect from IFRS 16

Net debt:

#### PPH KG | Favourable development of net working capital





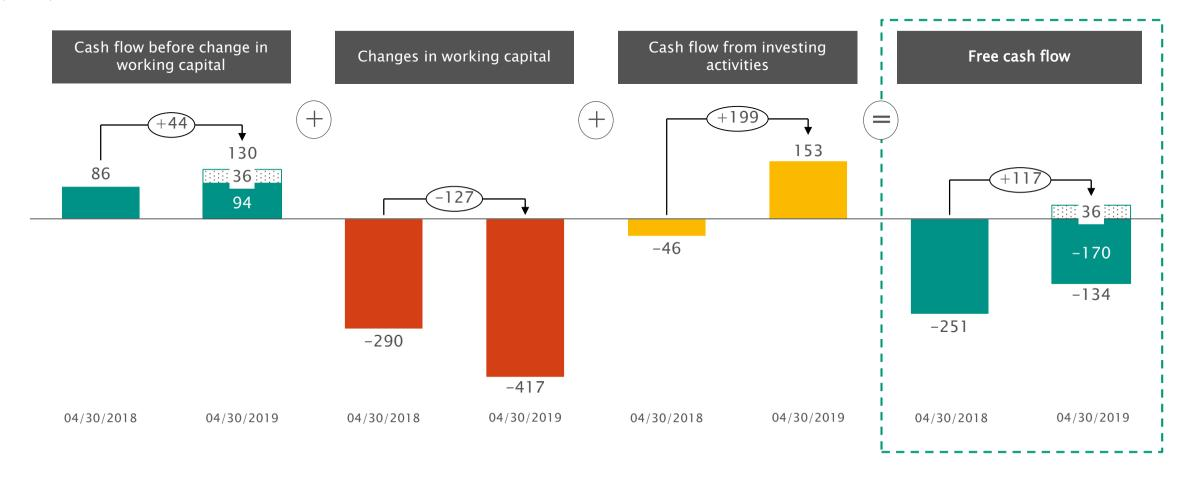
<sup>·</sup> Balance sheet figures as externally reported.

<sup>•</sup> Net working capital days: Average figures for the respective period; figures including ABS/factoring; prior years' figures adjusted due to IFRS 9.

## PPH KG | Improved free cash flow based on operational growth



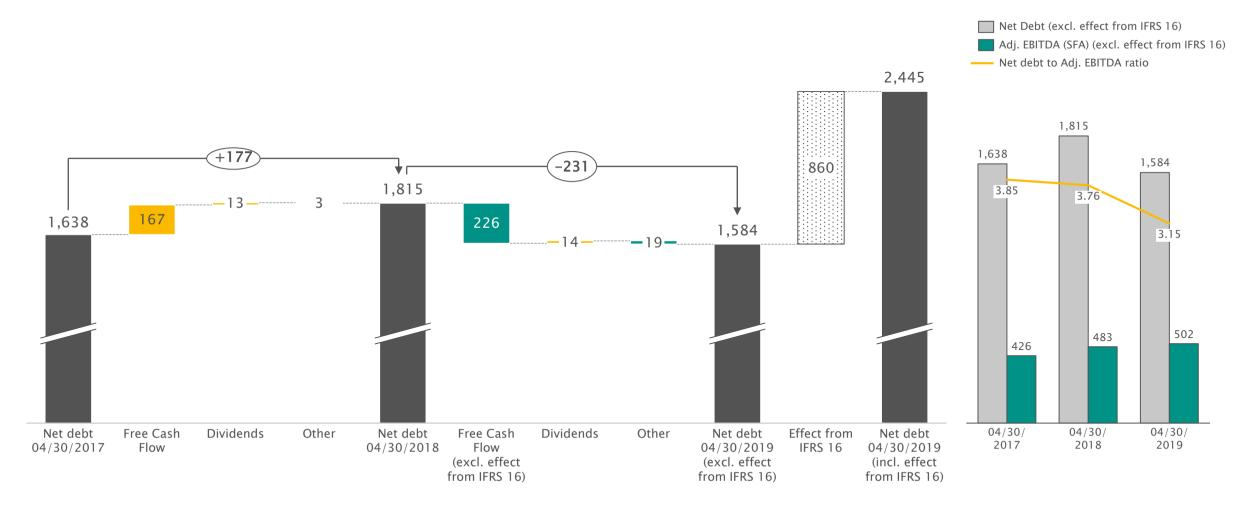
(in m€)



:::::: Effect from IFRS 16

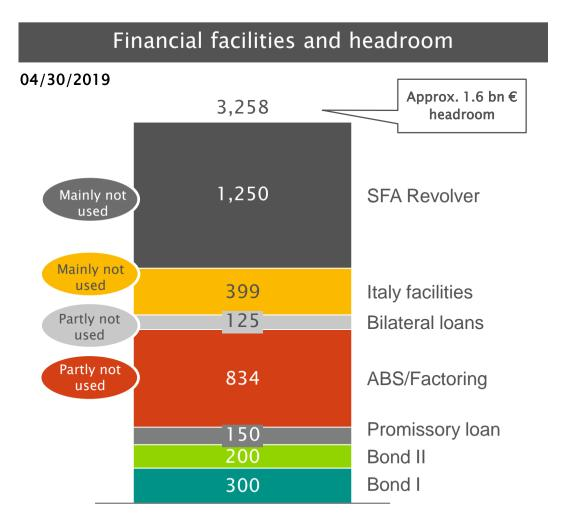
## PPH KG | Net Debt reduced due to strong free cash flow generation

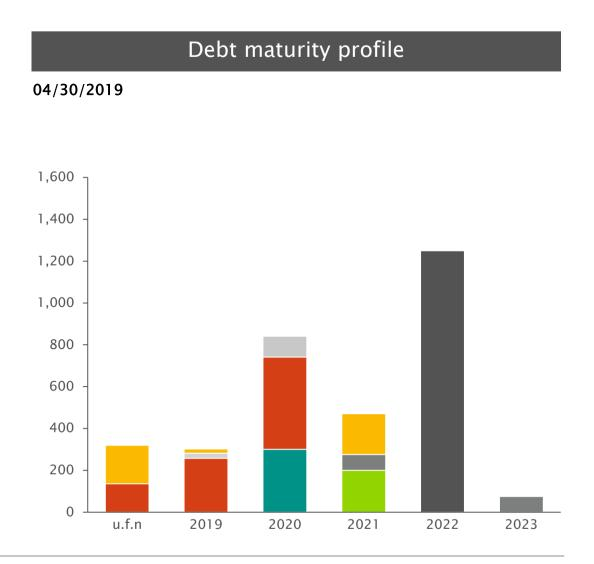




#### PPH KG | Excellent liquidity headroom available

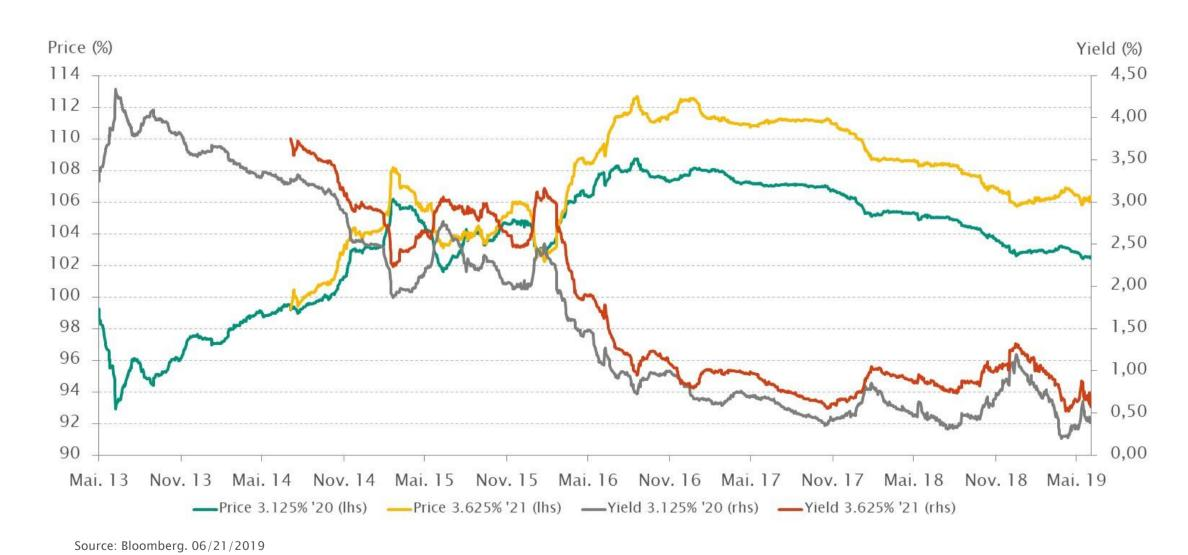






# Positive development of the PHOENIX bonds





#### Financial outlook for the fiscal year 2019/20



- Stable economic environment in 2019, with GDP in Germany and the eurozone expected to grow by around 1%
- In 2019 pharmaceutical markets anticipated to record a positive market growth of 2.0% across Europe, in Germany of 2.2%
- Expansion of market position in Europe through organic growth and acquisitions
- Revenue growth estimated to be slightly above the level of growth on the European pharmaceutical markets
- EBITDA in 2019/20 expected to be slightly higher than in 2018/19 (adjusted for effects from the first-time application of IFRS 16)
- Slightly positive development of equity ratio expected (adjusted for effects from the first-time application of IFRS 16)



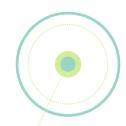
#### Financial calendar 2019




Reporting event	Date
<ul> <li>Half-year report February to July 2019</li> </ul>	24 September 2019
<ul> <li>Quarterly report February to October 2019</li> </ul>	16 December 2019

## Agenda

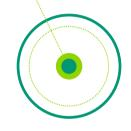




1st quarter 2019/20 - Highlights



1st quarter 2019/20 - Group financials



**Questions & answers** 



PHOENIX Pharma SE Pfingstweidstraße 10-12 68199 Mannheim

PHOENIX Pharmahandel GmbH & Co KG Pfingstweidstraße 10-12 68199 Mannheim

