

Disclaimer



© 2020 PHOENIX Pharma SE / PHOENIX Pharmahandel GmbH & Co KG

This document has been prepared by PHOENIX Pharma SE / PHOENIX Pharmahandel GmbH & Co KG (the "Company" and, together with its subsidiaries and affiliates, "PHOENIX") solely in connection with the release of the results of the first quarter 2020/21 and is being presented solely for informational purposes. No representation or warranty, express or implied, is or will be made in relation to, and no responsibility is or will be accepted by the Company or any of its respective affiliates, advisors or representatives (together, the "Parties") as to the accuracy or completeness of the information contained in this document, and nothing in this document shall be deemed to constitute such a representation or warranty. None of the Parties or their respective agents, directors, partners and employees accept any liability whatsoever (in negligence or otherwise) for any loss or damage howsoever arising from any use of this document or its contents or otherwise arising in connection therewith and no reliance should be placed on the information or statements made herein.

This document does not constitute or form part of and should not be construed as a recommendation, offer or invitation for the purchase or subscription of any securities of the Company or any subsidiary, and neither this document nor anything contained herein shall form the basis of, or be relied upon in connection with, any contract or commitment whatsoever.

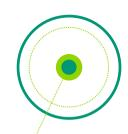
The information contained in this presentation has not been subject to any independent audit or review. A portion of the information contained in this document, including all market data and trend information, is based on estimates or expectations of the Company, and there can be no assurance that these estimates or expectations are or will prove to be accurate. In addition, past performance of PHOENIX is not indicative of future performance. The future performance of PHOENIX will depend on numerous factors which are subject to uncertainty.

Certain statements contained in this presentation that are not statements of historical fact, including, without limitation, any statements preceded by, followed by or including the words "targets", "believes", "expects", "aims", "intends", "may", "anticipates", "would", "could" or similar expressions or the negative thereof, constitute forward-looking statements, notwithstanding that such statements are not specifically identified. In addition, certain statements may be contained in press releases, and in oral and written statements made by or with the approval of the Company that are not statements of historical fact and constitute forward-looking statements. Examples of forward-looking statements include, but are not limited to: (i) statements about future financial and operating results; (ii) statements of strategic objectives, business prospects, future financial condition, budgets, projected levels of production, projected costs and projected levels of revenues and profits of the Company or its management; (iii) statements of future economic performance; and (iv) statements of assumptions underlying such statements.

Forward-looking statements are not guarantees of future performance and involve certain risks, uncertainties and assumptions which are difficult to predict and outside of the control of the management of the Company. Therefore, actual outcomes and results may differ materially from what is expressed or forecasted in such forward-looking statements. You should not place undue reliance on these forward-looking statements. All subsequent written and oral forward-looking statements attributable to the Company or any person acting on its behalf are expressly qualified in their entirety by the cautionary statements referenced above. Forward-looking statements speak only as of the date on which such statements are made. The Company expressly disclaims any obligation or undertaking to disseminate any updates or revisions to any forward-looking statement to reflect events or circumstances after the date on which such statement is made, or to reflect the occurrence of unanticipated events.

Agenda





1st quarter 2020/21 - Highlights



1st quarter 2020/21 - Group financials



Questions & answers

PHOENIX group at a glance



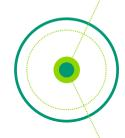
- Significant increase in total operating performance and revenue in the course of the Coronapandemic
- Profit after tax higher than in previous year
- Further reduction in net debt compared to the first quarter 2019/20
- Expansion of pharmacy network in Romania through acquisition of Ecofarmacia Network SRL

Agenda





1st quarter 2020/21 - Highlights



1st quarter 2020/21 - Group financials



Questions & answers

Strong improvement of the financial figures in the course of the Corona-pandemic

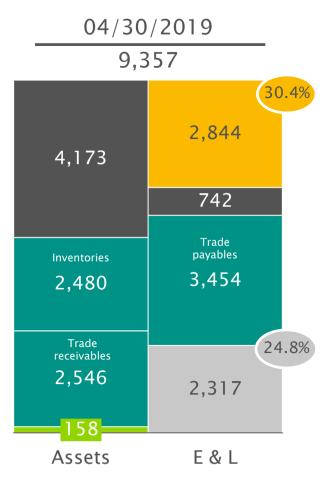


FINANCIAL PERFORMANCE	2019/20 First quarter	2020/21 First quarter	Change
Total operating performance	8,319.4	9,224.9	905.5
Revenue	6,558.1	7,244.2	686.1
Total income	708.0	772.9	64.9
Adjusted EBITDA	143.9	172.0	28.1
EBITDA	141.1	168.9	27.8
EBIT	77.8	101.2	23.4
Profit before tax	61.0	82.6	21.6
Profit after tax	44.5	58.8	14.3
Equity	2,844.2	2,834.0	-10.2
Equity ratio (%)	30.4	29.2	-1.2
Net debt	2,567.3	2,420.2	-147.1

Solid development of the balance sheet

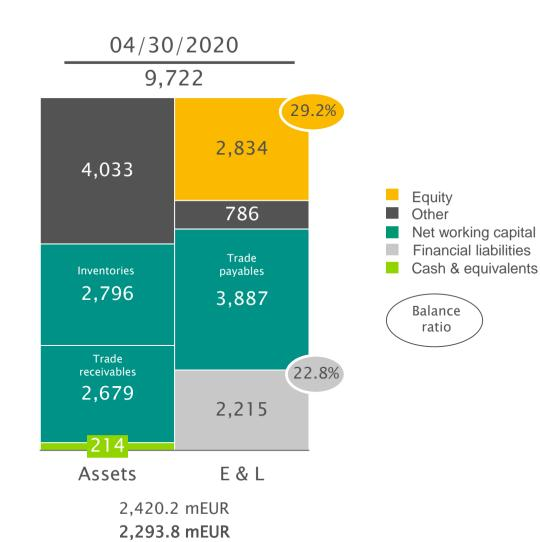


(in mEUR)



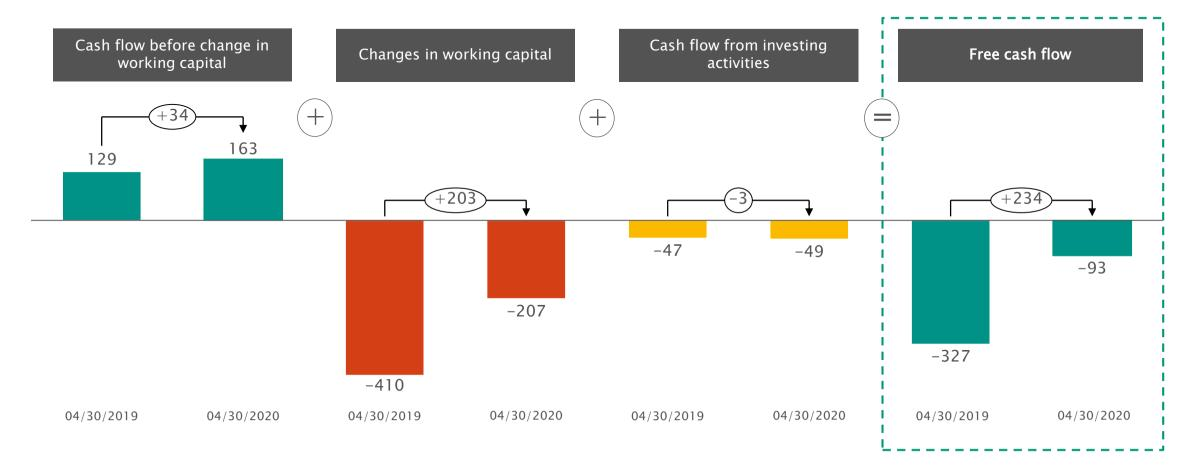
Net debt: 2,567.3 mEUR

Net debt KG: 2,444.6 mEUR



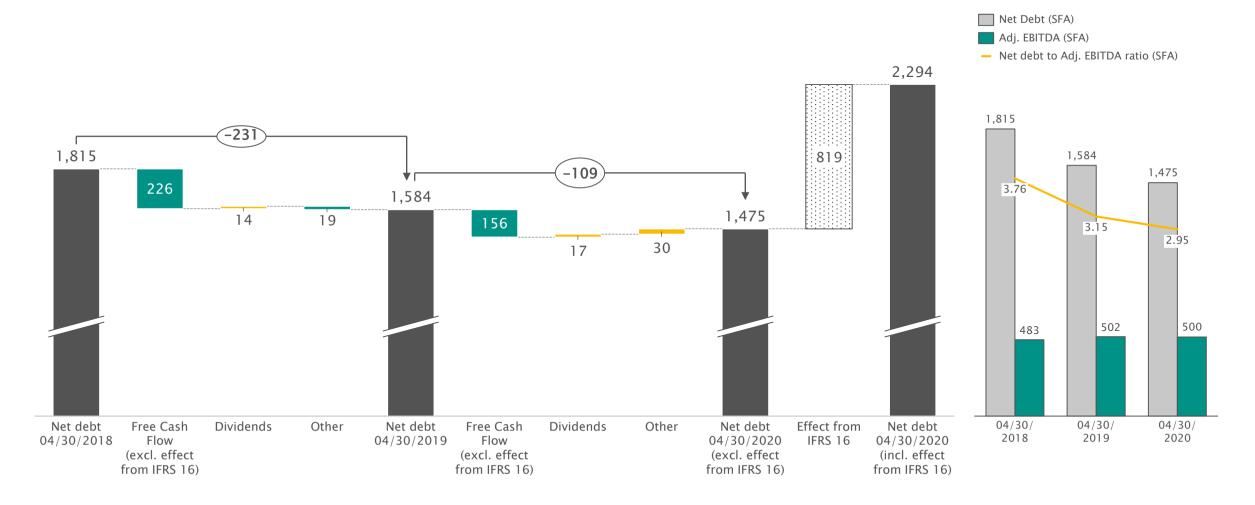
Improved free cash flow based on better working capital






PHOENIX KG | Net Debt reduced due to free cash flow generation

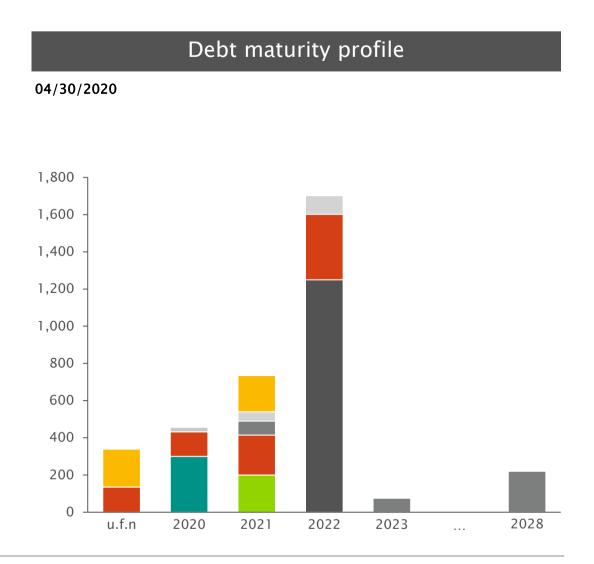




Excellent liquidity headroom available







Financial outlook for the fiscal year 2020/21



- Expansion of market position in Europe through organic growth and acquisitions
- Revenue growth estimated to be slightly above the level of growth on the European pharmaceutical markets
- Profit before tax in 2020/21 expected to be above the level seen in 2019/20
- Slightly positive development of equity ratio expected

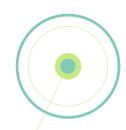
Financial calendar 2020



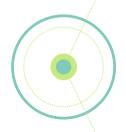
Reporting event	Date
 Half-year report February to July 2020 	24 September 2020
 Quarterly report February to October 2020 	17 December 2020

Agenda

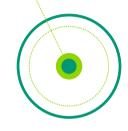




1st quarter 2020/21 - Highlights



1st quarter 2020/21 - Group financials



Questions & answers



PHOENIX Pharma SE Pfingstweidstraße 10-12 68199 Mannheim

PHOENIX Pharmahandel GmbH & Co KG Pfingstweidstraße 10–12 68199 Mannheim Thank you!