

group

DENIX

HOENIX Broup

PHOENIX

## Investor call Results of the first nine months PHOENIX group 2017/18 Helmut Fischer, CFO

Mannheim, 21 December 2017

#### Disclaimer

#### © 2017 PHOENIX Pharmahandel GmbH & Co KG

This document has been prepared by PHOENIX Pharmahandel GmbH & Co KG (the "Company" and, together with its subsidiaries and affiliates, "PHOENIX") solely in connection with the release of the results of the first nine months 2017/18 and is being presented solely for informational purposes. No representation or warranty, express or implied, is or will be made in relation to, and no responsibility is or will be accepted by the Company or any of its respective affiliates, advisors or representatives (together, the "Parties") as to the accuracy or completeness of the information contained in this document, and nothing in this document shall be deemed to constitute such a representation or warranty. None of the Parties or their respective agents, directors, partners and employees accept any liability whatsoever (in negligence or otherwise) for any loss or damage howsoever arising from any use of this document or its contents or otherwise arising in connection therewith and no reliance should be placed on the information or statements made herein.

**PHOEN** 

This document does not constitute or form part of and should not be construed as a recommendation, offer or invitation for the purchase or subscription of any securities of the Company or any subsidiary, and neither this document nor anything contained herein shall form the basis of, or be relied upon in connection with, any contract or commitment whatsoever.

The information contained in this presentation has not been subject to any independent audit or review. A portion of the information contained in this document, including all market data and trend information, is based on estimates or expectations of the Company, and there can be no assurance that these estimates or expectations are or will prove to be accurate. In addition, past performance of PHOENIX is not indicative of future performance. The future performance of PHOENIX will depend on numerous factors which are subject to uncertainty.

Certain statements contained in this presentation that are not statements of historical fact, including, without limitation, any statements preceded by, followed by or including the words "targets", "believes", "expects", "aims", "intends", "may", "anticipates", "would", "could" or similar expressions or the negative thereof, constitute forward-looking statements, notwithstanding that such statements are not specifically identified. In addition, certain statements may be contained in press releases, and in oral and written statements made by or with the approval of the Company that are not statements of historical fact and constitute forward-looking statements. Examples of forward-looking statements include, but are not limited to: (i) statements about future financial and operating results; (ii) statements of strategic objectives, business prospects, future financial condition, budgets, projected levels of production, projected costs and projected levels of revenues and profits of the Company or its management; (iii) statements of future economic performance; and (iv) statements of assumptions underlying such statements.

Forward-looking statements are not guarantees of future performance and involve certain risks, uncertainties and assumptions which are difficult to predict and outside of the control of the management of the Company. Therefore, actual outcomes and results may differ materially from what is expressed or forecasted in such forward-looking statements. You should not place undue reliance on these forward-looking statements. All subsequent written and oral forward-looking statements attributable to the Company or any person acting on its behalf are expressly qualified in their entirety by the cautionary statements referenced above. Forward-looking statements speak only as of the date on which such statements are made. The Company expressly disclaims any obligation or undertaking to disseminate any updates or revisions to any forward-looking statement to reflect events or circumstances after the date on which such statement is made, or to reflect the occurrence of unanticipated events.

#### Agenda



- Overview
   First nine months 2017/18
- Group financials First nine months 2017/18
- Questions & answers

## Highlights of the first nine months 2017/18

- Total operating performance and revenue increased again
- Profit after tax almost 30 m€ above previous year
- Opening of a new distribution warehouse in Gotha, the most modern warehouse in Germany
- Acquisition of the *Goodwill* pharmacy chain in Serbia



PHOENIX



#### Agenda



- OverviewFirst nine months 2017/18
- Group financials
   First nine months 2017/18
- Questions & answers

## Strong increase of profit

PHOENIX

(in m€)

Business performance	2016/17 First nine months	2017/18 First nine months	Delta	
Total operating performance	22,345.7	23,398.7	1,053.0	4.7%
Revenue	18,034.6	18,496.5	461.9	2.6%
Total income	1,866.0	1,960.4	94,4	5,1%
Personnel expenses	-944.7	-995.2	-50.5	5.3%
Other op. expenses	-629.1	-644.8	-15.6	2.5%
EBITDA	294.6	322.3	27.7	9.4%
EBITDA, before non-recurring items*	310.3	329.5	19.2	6.2%
EBIT	204.2	223.7	19.5	9.5%
Financial result	-33.3	-31.6	1.7	-5.0%
Profit before tax	170.9	192.1	21.2	12.4%
Profit after tax	106.5	136.2	29.7	27.9%

\*foreign exchange rate effects and integration costs Mediq

## Stable financial result on a low level



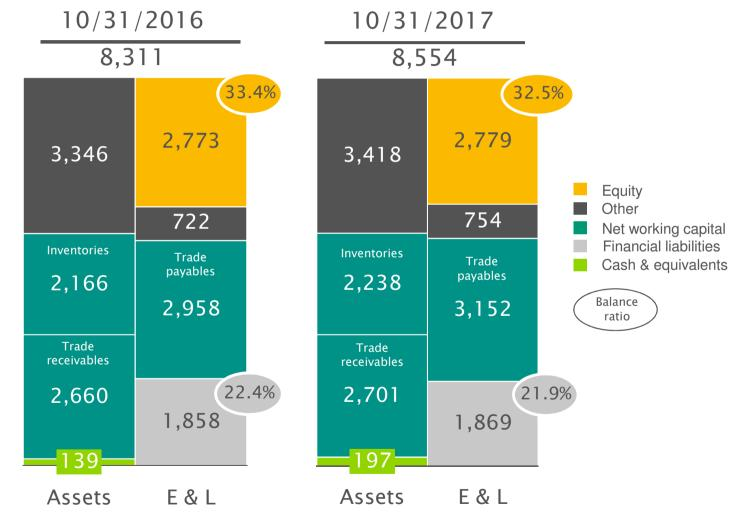
(in m€)

Financial result	2016/17 First nine months	2017/18 First nine months	Delta
Interest income	9.6	9.4	-0.2
Interest expenses	-40.8	-41.2	-0.4
Interest result	-31.2	-31.8	-0.6
Other net financial result	-2.1	0.2	2.3
Financial result	-33.3	-31.6	1.7

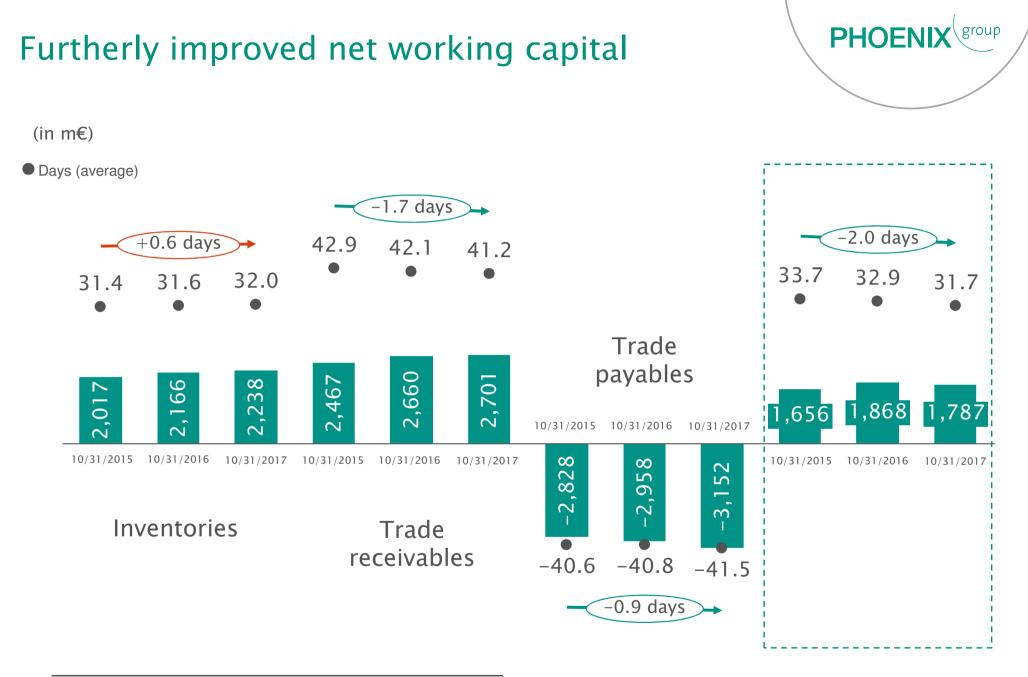
## Solid development of the balance sheet



(in m€)



• Net debt: 1,864.2 m€ (10/31/2016) vs. 1,826.2 m€ (10/31/2017)



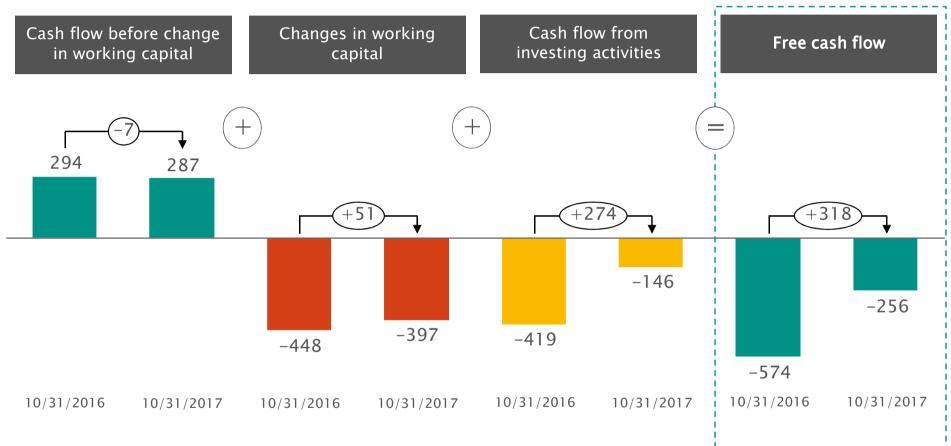
• Balance sheet figures as externally reported.

• Net working capital days: Average figures for the respective period; figures including ABS/factoring.

## Improved cash flow development

#### PHOENIX

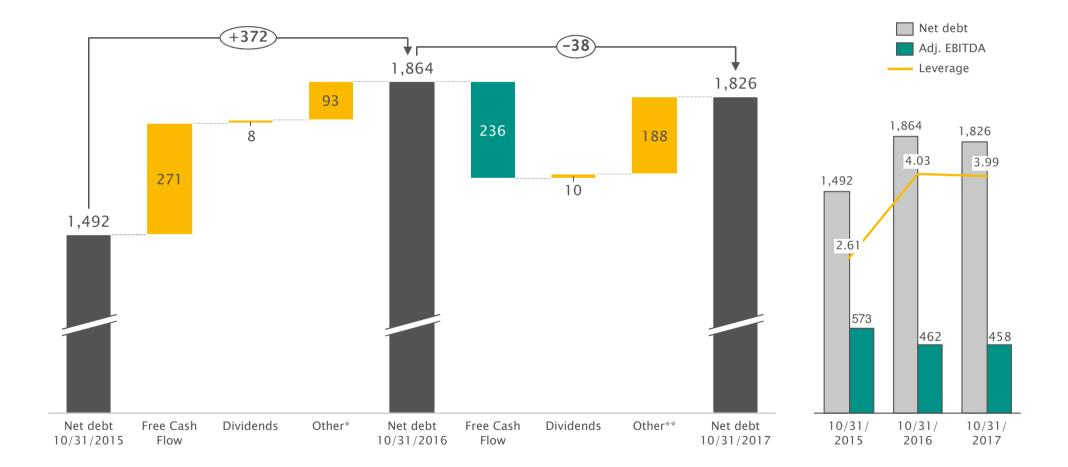
(in m€)



- Stable cash flow before change in working capital
- Net working capital improved compared to prior year
- Less cash out for investing activities than in 2016/17 when Mediq was acquired
- Strong development of free cash flow

# Stable post acquisition development of the net debt

(in m€)



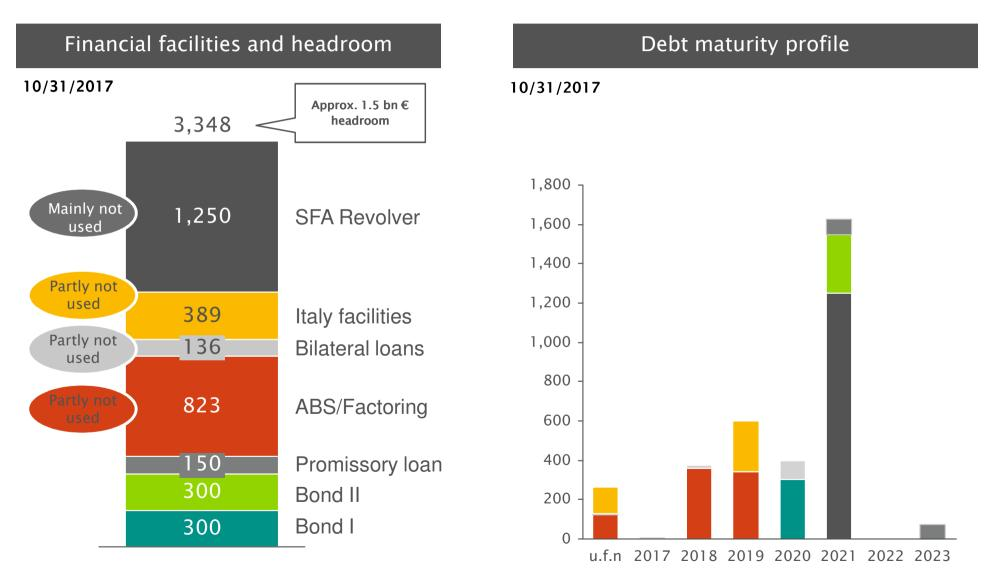
PHOENIX

\* LTM per 10/2016 mainly acquired net debt (126 m€) \*\* LTM per 10/2017 mainly capital repayment (170 m€)

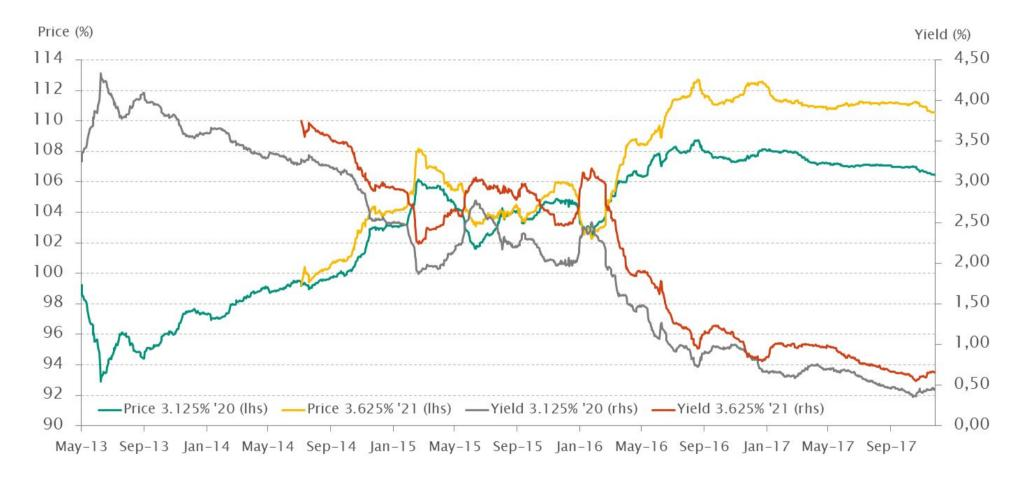
## Balanced financing structure and maturity profile



(in m€)



#### Development of the PHOENIX bonds



PHOENIX

Source: Bloomberg. 12/15/2017

#### Financial outlook for the fiscal year 2017/18

- Stable economic environment in 2017, with GDP in Germany and the Eurozone expected to grow by around 1% to 2%
- European pharmaceutical markets anticipated to record a positive market growth in 2017
- Expansion of market position in Europe through organic growth and acquisitions
- Slight revenue growth estimated
- Increase of adjusted EBITDA expected in 2017/18
- Mostly stable development of equity ratio expected





### Financial calendar 2017/18 and 2018/19



Reporting event	Date	
• Annual report 2017/18	24 May 2018	
<ul> <li>Quarterly report February to April 2018</li> </ul>	26 June 2018	
• Half-year report February to July 2018	21 September 2018	
• Quarterly report February to October 2018	18 December 2018	

#### Agenda



- OverviewFirst nine months 2017/18
- Group financials First nine months 2017/18
- Questions & answers



#### PHOENIX Pharmahandel GmbH & Co KG Pfingstweidstraße 10–12 68199 Mannheim

## Thank you!