



INVESTOR CALL RESULTS OF THE FIRST QUARTER 2014/15

Mannheim, June 17, 2014

Helmut Fischer CFO



Disclaimer

© 2014 PHOENIX Pharmahandel GmbH & Co KG

This document has been prepared by PHOENIX Pharmahandel GmbH & Co KG (the "Company" and, together with its subsidiaries and affiliates, "PHOENIX") solely in connection with the release of the results of the First Quarter 2014/15 and is being presented solely for informational purposes. No representation or warranty, express or implied, is or will be made in relation to, and no responsibility is or will be accepted by the Company or any of its respective affiliates, advisors or representatives (together, the "Parties") as to the accuracy or completeness of the information contained in this document, and nothing in this document shall be deemed to constitute such a representation or warranty. None of the Parties or their respective agents, directors, partners and employees accept any liability whatsoever (in negligence or otherwise) for any loss or damage howsoever arising from any use of this document or its contents or otherwise arising in connection therewith and no reliance should be placed on the information or statements made herein.

This document does not constitute or form part of and should not be construed as a recommendation, offer or invitation for the purchase or subscription of any securities of the Company or any subsidiary, and neither this document nor anything contained herein shall form the basis of, or be relied upon in connection with, any contract or commitment whatsoever.

The information contained in this presentation has not been subject to any independent audit or review. A portion of the information contained in this document, including all market data and trend information, is based on estimates or expectations of the Company, and there can be no assurance that these estimates or expectations are or will prove to be accurate. In addition, past performance of PHOENIX is not indicative of future performance. The future performance of PHOENIX will depend on numerous factors which are subject to uncertainty.

Certain statements contained in this presentation that are not statements of historical fact, including, without limitation, any statements preceded by, followed by or including the words "targets", "believes", "expects", "aims", "intends", "may", "anticipates", "would", "could" or similar expressions or the negative thereof, constitute forward-looking statements, notwithstanding that such statements are not specifically identified. In addition, certain statements may be contained in press releases, and in oral and written statements made by or with the approval of the Company that are not statements of historical fact and constitute forward-looking statements. Examples of forward-looking statements include, but are not limited to: (i) statements about future financial and operating results; (ii) statements of strategic objectives, business prospects, future financial condition, budgets, projected levels of production, projected costs and projected levels of revenues and profits of the Company or its management; (iii) statements of future economic performance; and (iv) statements of assumptions underlying such statements.

Forward-looking statements are not guarantees of future performance and involve certain risks, uncertainties and assumptions which are difficult to predict and outside of the control of the management of the Company. Therefore, actual outcomes and results may differ materially from what is expressed or forecasted in such forward-looking statements. You should not place undue reliance on these forward-looking statements. All subsequent written and oral forward-looking statements attributable to the Company or any person acting on its behalf are expressly qualified in their entirety by the cautionary statements referenced above. Forward-looking statements speak only as of the date on which such statements are made. The Company expressly disclaims any obligation or undertaking to disseminate any updates or revisions to any forward-looking statement to reflect events or circumstances after the date on which such statement is made, or to reflect the occurrence of unanticipated events.



AGENDA

Overview First Quarter 2014/15

Group Financials First Quarter 2014/15

Questions & Answers





Highlights of PHOENIX group

PHOENIX group has strengthened its leading market position in Europe

- PHOENIX group consolidates its position in Europe as leading pharmaceuticals distributor
- ✓ Total operating performance and revenue increased
- ✓ EBITDA burdened by high intensity of competition in Germany
- ✓ Net debt and financial result considerably improved compared to April 30, 2013
- ✓ Positive outlook for the fiscal year 2014/15 confirmed

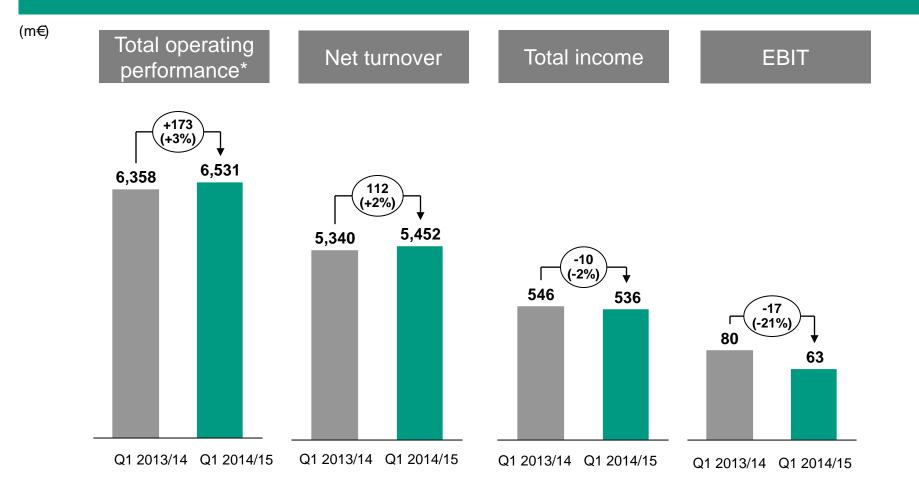
Market situation in Europe slightly improved, but still challenging

European Pharma Market Growth*



- The German market is a growth driver within Europe with a growth rate of +6.8%*
- Excluding Germany, the growth rate in the European market is -0.6%*
- PHOENIX benefits from its good footprint in smaller growth markets and is not active in European "crisis markets"

PHOENIX group shows a solid top-line increase, while total income is below last year's level



* Non-IFRS measure; includes net turnover and handled volume (goods distributed under fee-for-service agreements)

PHOENI

group



AGENDA

Overview First Quarter 2014/15

Group Financials First Quarter 2014/15

Questions & Answers



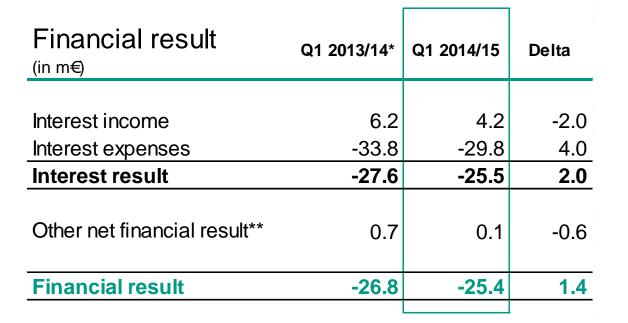


PHOENIX is able to grow in terms of net turnover, but the challenging market environment puts pressure on the results

Profit & Loss	Q1 2013/14*		Q1 2014/15		Delta		FX-Effect
	in m€	%	in m€	%	in m€	%	in m€
Net turnover	5.339,8	100%	5.452,0	100%	112,2	2,1%	-51,5
Gross profit	509,2	9,5%	501,3	9,2%	-7,9	-1,5%	-9,6
Personnel expenses	-265,5	-5,0%	-271,7	-5,0%	-6,2	2,3%	5,5
Other op. income, op. expenses	-137,5	-2,6%	-139,9	-2,6%	-2,4	1,7%	1,7
EBITDA	106,1	2,0%	89,7	1,6%	-16,4	-15,5%	-2,4
Depreciations	-26,1	-0,5%	-26,7	-0,5%	-0,6	2,1%	0,5
Financial result	-26,8	-0,5%	-25,4	-0,5%	1,4	-5,2%	1,3
Profit before tax	53,2	1,0%	37,6	0,7%	-15,6	-29,4%	-0,6
Income taxes total	-17,9	-0,3%	-14,8	-0,3%	3,1	-17,4%	0,2
Profit for the period	35,3	0,7%	22,8	0,4%	-12,5	-35,4%	-0,5

* Prior year figures were restarted due to first-time adoption of IFRS 11

PHOENIX group improves the financial result, once more



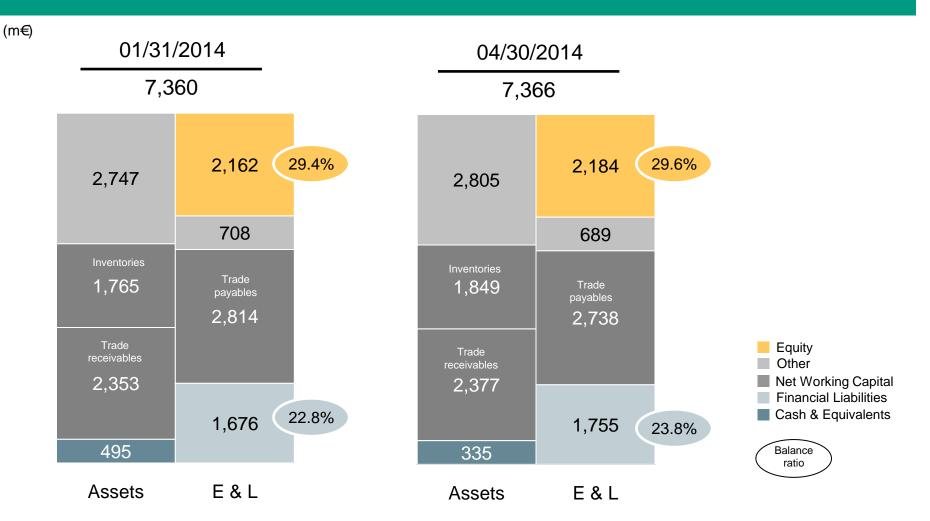
* Prior-year figures were restated due to changes in presentation and the first-time adoption of IFRS 11

- ** Other net financial result comprises
 - "other financial income and expenses",
 - "financial income and expenses from derivatives"
 - "exchange rate gains and losses" related to the financial result

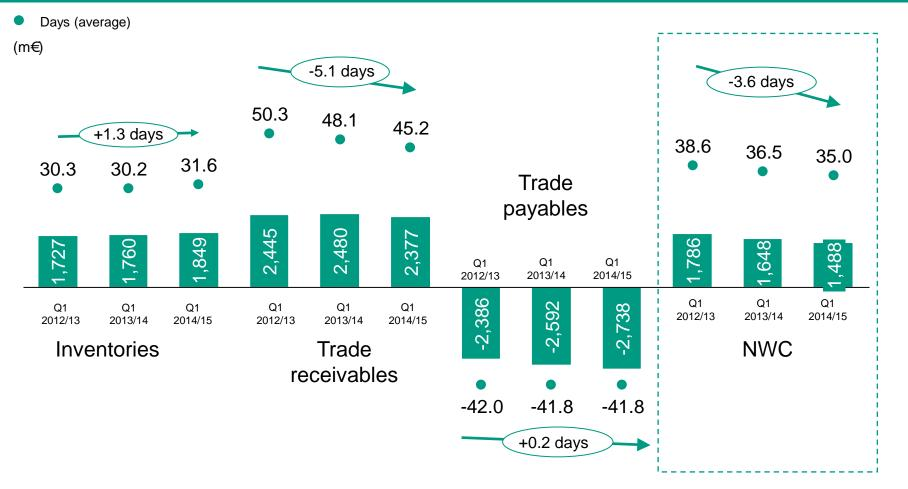
PHOEN

PHOENIX continues its committed path of strengthening its balance sheet





Active management of net working capital shows significant improvements



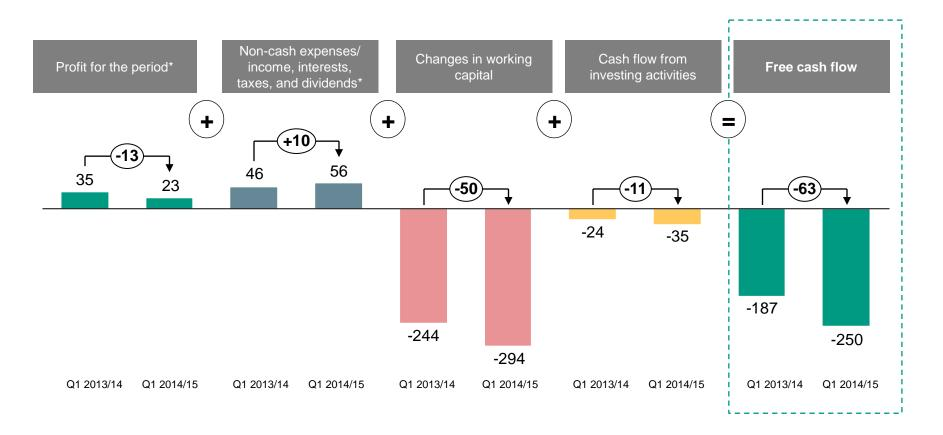
- · Balance sheet figures as externally reported
- Net working capital days: Average figures for the respective period; figures including ABS/factoring; may include rounding differences

PHOENIX group



Free Cash Flow Development

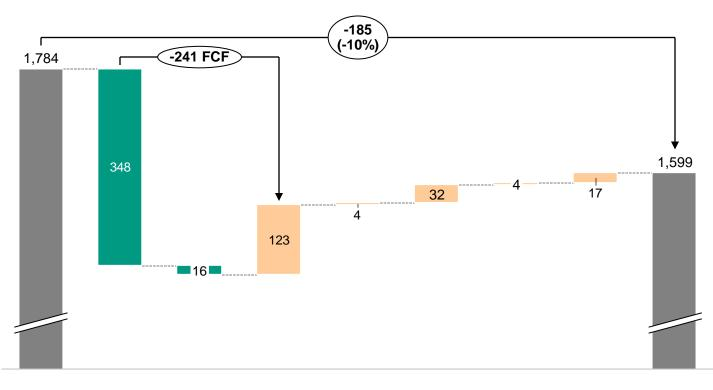
(m€)



Significant net debt improvement from 04/30/2013 to 04/30/2014



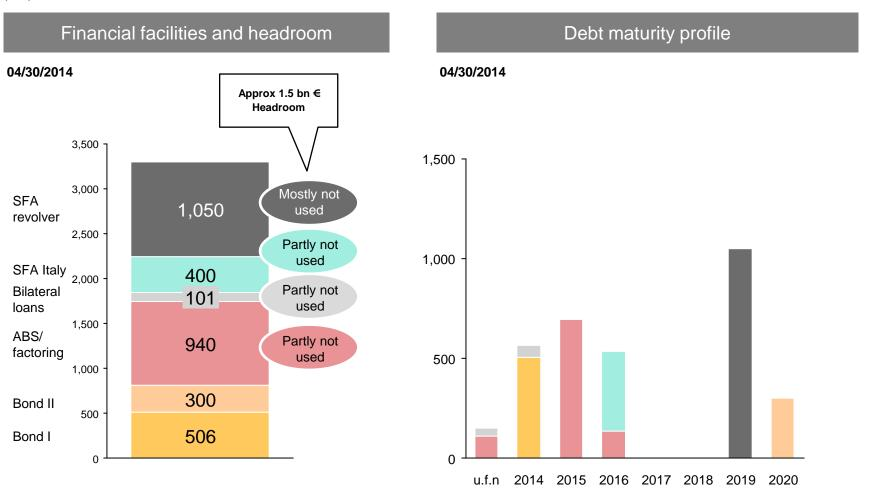
(m€)



Working Currency Net Net Debt Funds Dividends Change in Net Debt Change in effects capital 04/30/2014 from investments net off-balance derivative 04/30/2013 and other operations ABS/Factoring liabilities and other securities

The amendment and extension of the SFA improves the maturity profile

(m€)



group

PHOENIX



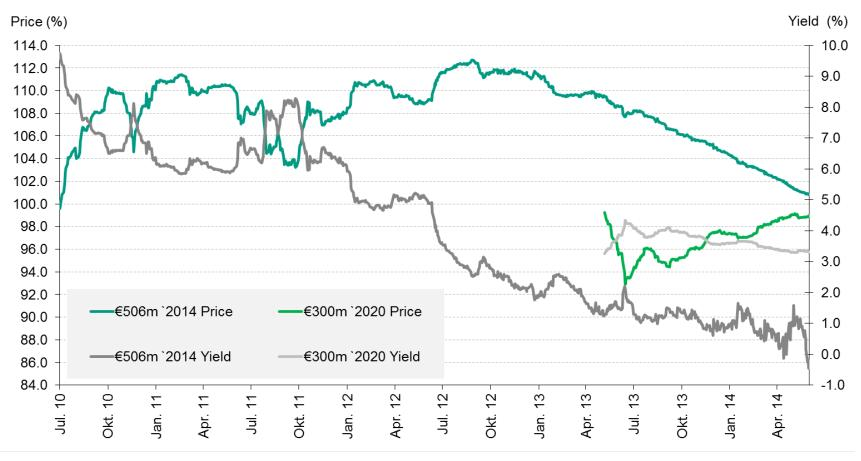
Summary: Development of key credit indicators

	04/30/2013	04/30/2014	Delta
Equity (in m€)	2.149,8	2.183,9	1,6%
Equity ratio	29,3%	29,6%	+0.3pp
Net debt (in m€)	1.784,0	1.599,4	-10,3%
Gearing (Net debt/equity)	83,0%	73,2%	-9.8pp
	Q1 2013/14	Q1 2014/15	Delta
EBITDA (in m€)	106,1	89,7	-15,5%
EBITDA-margin	2,0%	1,6%	-0.4pp
Adjusted EBITDA (in m€)	111,3	93,9	-15,6%
AdjEBITDA-margin	2,1%	1,7%	-0.4pp
Net debt / adjusted EBITDA (LTM)	3,23	3,61	11,8%
Interest coverage ratio (EBIT / Interest Expenses)*	2,37	2,12	-10,5%
Profit before tax (in m€)	53,2	37,6	-29,3%
PBT-margin	1,0%	0,7%	-0.3pp

* Interest expenses excluding FX-effects and other financial expenses



Developments of PHOENIX' bonds



Source: Bloomberg, 06/11/2014



Financial outlook for the fiscal year 2014/15

- We expect a stable macroeconomic environment in 2014 and the pharmaceutical markets in Europe to record market growth of around 1 % in 2014/15, but healthcare measures in different countries will have a dampening effect on growth.
- For the fiscal year 2014/15, PHOENIX group expects to further expand its market position in Europe through organic growth and selective acquisitions and thereby increase revenue slightly above the level of growth on the European pharmaceutical markets.
- With regard to adjusted EBITDA, a slight increase is expected that will probably be higher than revenue growth on a percentage basis. An increase in total income as well as cost savings from the PHOENIX FORWARD program will contribute to this.



Financial calendar 2014/15

Reporting Event	Date	[***]
Results of the 1 st half-year 2014/15	Friday, 09/26/2014	2014/15
Results of the 3 rd quarter 2014/15	Thursday, 12/18/2014	

